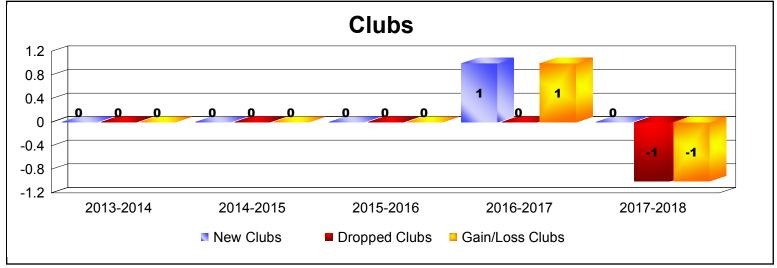
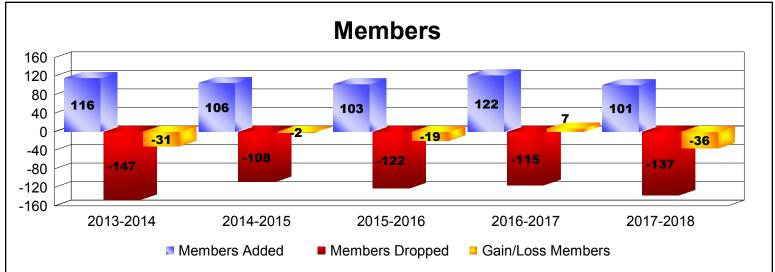
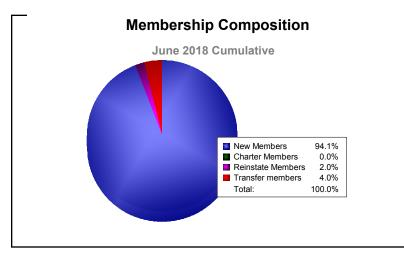
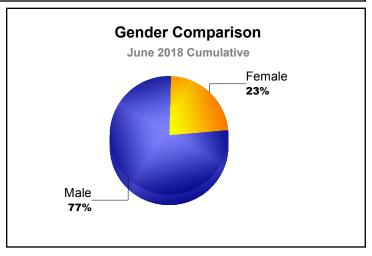
District 20 E1 As of June 2018 Cumulative

Year	New Clubs	Dropped Clubs	Gain/ Loss Clubs	New Members	Charter Members	Reinstate Members	Transfer Members	Total Member Added	Total Members Dropped	Gain/ Loss Members
2013-2014	0	0	0	104	1	8	3	116	-147	-31
2014-2015	0	0	0	96	0	7	3	106	-108	-2
2015-2016	0	0	0	91	1	8	3	103	-122	-19
2016-2017	1	0	1	90	21	6	5	122	-115	7
2017-2018	0	-1	-1	95	0	2	4	101	-137	-36
Average	0	0	0	95	5	6	4	110	-126	-16









MBR0065 Page 1 of 1 8/27/2018 9:21:15AM